# **3-Way Series**

Pressures to 20,000 psi (1379 bar)

Autoclave Engineers high-pressure ball valves have been designed to provide superior quality for maximum performance within a variety of valve styles, sizes, and process connections. Some of the more unique design innovations include an integral one-piece trunnion mounted style ball and stem that eliminates the shear failure common in two piece designs, re-torqueable seat glands that result in longer seat life, and a low friction stem seal that reduces actuation torque and enhances cycle life.

These ball valves can also be modified to incorporate the use of special materials, seals for high temperature applications, subsea models, and valve actuators.

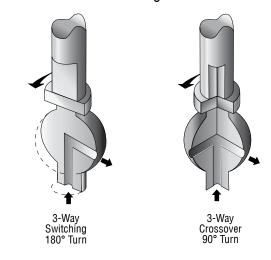
When it comes to high-pressure applications, these ball valves with the associated high-pressure components, provide the critical performance demanded by the high pressure market.

## AE Ball Valve Features:

- One-piece, trunnion mounted style, stem design eliminates shear failure found in two piece designs and reduces effects of side loading.
- Re-torqueable seat glands for longer seat life.
- Carbon filled PEEK seats offer excellent resistance to chemicals, heat, and wear/abrasion.
- Full-port flow path minimizes pressure drop.
- 316 cold worked stainless steel construction.
- Low friction pressure assisted graphite filled Teflon stem seal increases cycle life and reduces operating torque.
- Available in 90° turn diverter and 180° turn switching models.
- Viton o-rings for operation from 0°F (-17.8°C) to 400°F (204°C).
- Optional o-rings available for high-temperature applications.
- Optional wetted materials.
- Wide selection of tube and pipe end fittings available.
- · Electric and pneumatic actuator options.



## Flow Configuration



## Applications:

- Laboratories
- Test Stands
- Control Panels
- Chemical Research
- Pilot Plants
- Water Blast Pumping Units
- High volume chemical injection skids.



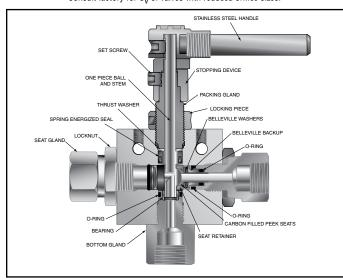
Fluid Components Division of Snap-tite, Inc. www.autoclave.com

## Ball Valves - 3/16" 3-Way Series

## Pressures to 20,000 psi (1379 bar) .187" (4.77mm) Orifice

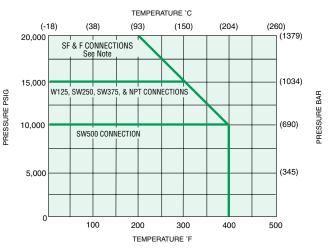
Connection	MAWP @ Room Temperature	Minimum Orifice inches(mm)
W125	15,000 psi (1034 bar)	.094 (2.39)
SW250	15,000 psi (1034 bar)	.128 (3.25)
SW375	15,000 psi (1034 bar)	.188 (4.77)
SW500	10,000 psi (690 bar)	.188 (4.77)
SF250CX20	20,000 psi (1379 bar)	.109 (2.77)
SF375CX20	20,000 psi (1379 bar)	.188 (4.77)
SF562CX20	20,000 psi (1379 bar)	.188 (4.77)
F250C	20,000 psi (1379 bar)	.094 (2.39)
F375C	20,000 psi (1379 bar)	.125 (3.17)
F562C	20,000 psi (1379 bar)	.188 (4.77)
1/8" NPT	15,000 psi (1034 bar)	.188 (4.77)
1/4" NPT	15,000 psi (1034 bar)	.188 (4.77)
3/8" NPT	15,000 psi (1034 bar)	.188 (4.77)
1/2" NPT	15,000 psi (1034 bar)	.188 (4.77)
	Valve C <sub>V</sub> =.50	

MAWP: Maximum Allowable Working Pressure  $C_V$  listed is for maximum orifice size of .188 inches only. Consult factory for  $C_V$  of valves with reduced orifice sizes.





#### PRESSURE TEMPERATURE RATINGS



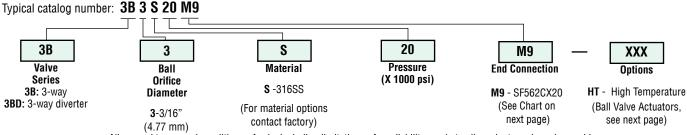
\*pressure ratings are determined by the end connections chosen, see chart.

Note: Maximum side connection inlet pressure 15,000 psi (1034 bar)

NOTE: Ball valves are not recommended for critical gas applications such as Hydrogen, Helium or other small molecular gases.

## **Ordering Procedure**

For complete information on available end connections and material options, see next page. 3-way ball valves are furnished complete with tube or pipe connections.



#### **End Connection Options End Connection** Catalog MAWP@ Hex Number Number Connection **Room Temperature** Inches(mm) L2 W125 3B3S15L2 15,000 psi (1034 bar) 1 (25.40) 3BD3S15L2 3B3S15L4 L4 SW250 15,000 psi (1034 bar) 1 (25.40) 3BD3S15L4 3B3S15L6 L6 SW375 15,000 psi (1034 bar) 1 (25.40) 3BD3S15L6 SW500 3B3S10L8 L8 10,000 psi (690 bar) 1 (25.40) 3BD3S10L8 3B3S20M4 M4 SF250CX20 20,000 psi (1379 bar) 1 (25.40) 3BD3S20M4 3B3S20M6 M6 SF375CX20 20,000 psi (1379 bar) 1 (25.40) 3BD3S20M6 SF562CX20 3B3S20M9 M9 20,000 psi (1379 bar) 1 (25.40) 3BD3S20M9 3B3S20H4 H4 F250C 20,000 psi (1379 bar) 1 (25.40) 3BD3S20H4 3B3S20H6 H6 F375C 20,000 psi (1379 bar) 1 (25.40) 3BD3S20H6 3B3S20H9 Н9 F562C 20,000 psi (1379 bar) 1.38 (35.05)

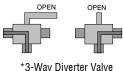
See ball valve option/detail section for end connection details, material, and high temperature options.

1/8" NPT

1/4" NPT

3/8" NPT

1/2" NPT



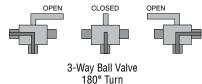
P2

P4

P6

Р8

\*3-Way Diverter Valve 90° Turn



15,000 psi (1034 bar)

15,000 psi (1034 bar)

15,000 psi (1034 bar)

15,000 psi (1034 bar)

1 (25.40)

1 (25.40)

1 (25.40)

1.38 (35.05)

## **Ball Valve Options**

#### **Pneumatic Actuator:**

3BD3S20H9 3B3S15P2

3BD3S15P2 3B3S15P4

3BD3S15P4 3B3S15P6

3BD3S15P6 3B3S15P8

3BD3S15P8

AO - Air-to-open/Spring to close (diverter style only) AC - Air-to-close/Spring to open (diverter style only)

AOC - Air-to-open-and-close (double action)

#### **Electric Actuator:**

EO1 - 120 volt AC 50/60 Hz E02 - 220 volt AC 50/60 Hz

E03 - 24 VDC

#### **Actuator Operating Temperature:**

Pneumatic: -20°F to 175°F (-29°C to 79°C) Electric: -20°F to 160°F (-29°C to 71°C)

#### **High Temperature Option:**

HT - for media temperature up to 500°F (260°C)

### **Valve Maintenance**

**Repair Kits:** add "R" to the front of valve catalog

numbers for proper repair kit.

(Example: R3B3S)

Consult your Autoclave representative for pricing on repair kits. Refer to the Operation and Maintenance manual for proper maintenance procedures.

See ball valve actuator section for full description, additional information, and options.

<sup>\*</sup>The Diverter Valve design permits inlet flow through the bottom port. Outlet flow may be diverted to either valve side port.

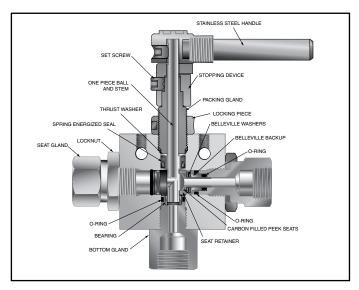
## Ball Valves - 3/8" 3-Way Series

## Pressures to 15,000 psi (1034 bar) .328" (8.33mm) Orifice

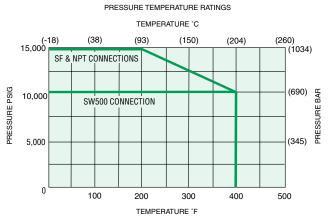
Connection	MAWP @ Room Temperature	Minimum Orifice inches(mm)
SW500	10,000 psi (690 bar)	.328 (8.33)
SF375CX20	15,000 psi (1034 bar)	.203 (5.16)
SF562CX20	15,000 psi (1034 bar)	.312 (7.92)
SF750CX20	15,000 psi (1034 bar)	.328 (8.33)
1/4" NPT	15,000 psi (1034 bar)	.328 (8.33)
3/8" NPT	15,000 psi (1034 bar)	.328 (8.33)
1/2" NPT	15,000 psi (1034 bar)	.328 (8.33)
	Valve C <sub>V</sub> =2.1	

MAWP: Maximum Allowable Working Pressure  $C_V$  listed is for maximum orifice size of .328 inches only. Consult factory for  $C_V$  of valves with reduced orifice sizes.





(9.52 mm)



\*pressure ratings are determined by the end connections chosen, see chart.

Side connection pressure not recommended.

page)

see next page)

NOTE: Ball valves are not recommended for critical gas applications such as Hydrogen, Helium or other small molecular gases.

## **Ordering Procedure**

For complete information on available end connections and material options, see next page. 3-way ball valves are furnished complete with tube or pipe connections.

Typical catalog number: 3B 6 S 15 M9 **3B** 6 S 15 **M9** XXX Valve Ball Material Pressure **End Connection** Options Series Orifice (X 1000 psi) 3B: 3-way M9 - SF562CX20 HT - High Temperature Diameter S -316SS 3BD: 3-way diverter (See Chart on next (For material options (Ball Valve Actuators, 6-3/8"

contact factory)

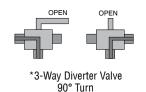
All general terms and conditions of sale, including limitations of our liability, apply to all products and services sold.

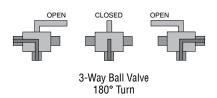
## **End Connection Options**

Catalog Number	End Connection Number	Connection	MAWP @ Room Temperature	Hex Inches(mm)
3B6S10L8 3BD6S10L8	L8	SW500	10,000 psi (690 bar)	1.38 (35.05)
3B6S15M6 3BD6S15M6	M6	SF375CX20	15,000 psi (1034 bar)	1.38 (35.05)
3B6S15M9 3BD6S15M9	M9	SF562CX20	15,000 psi (1034 bar)	1.38 (35.05)
3B6S15M12 3BD6S15M12	M12	SF750CX20	15,000 psi (1034 bar)	1.38 (35.05)
3B6S15P4 3BD6S15P4	P4	1/4" NPT	15,000 psi (1034 bar)	1.38 (35.05)
3B6S15P6 3BD6S15P6	P6	3/8" NPT	15,000 psi (1034 bar)	1.38 (35.05)
3B6S15P8 3BD6S15P8	P8	1/2" NPT	15,000 psi (1034 bar)	1.38 (35.05)

MAWP: Maximum Allowable Working Pressure

See ball valve option/details section for end connection details, material, and high temperature options.





<sup>\*</sup>The Diverter Valve design permits inlet flow through the bottom port. Outlet flow may be diverted to either valve side port.

### **Ball Valve Options**

#### **Pneumatic Actuator:**

AO - Air-to-open/Spring to close (diverter style only)

AC - Air-to-close/Spring to open (diverter style only)

AOC - Air-to-open-and-close (double action)

### **Electric Actuator:**

EO1 - 120 volt AC 50/60 Hz

E02 - 220 volt AC 50/60 Hz

E03 - 24 VDC

#### **Actuator Operating Temperature:**

Pneumatic: -20°F to 175°F (-29°C to 79°C) Electric: -20°F to 160°F (-29°C to 71°C)

### **High Temperature Option:**

HT - for media temperature up to 500°F (260°C)

## **Valve Maintenance**

Repair Kits: add "R" to the front of valve catalog

numbers for proper repair kit.

(Example: R3B6S)

Consult your Autoclave representative for pricing on repair kits. Refer to the Operation and Maintenance manual for proper maintenance procedures.

See ball valve actuator section for full description, additional information, and options.

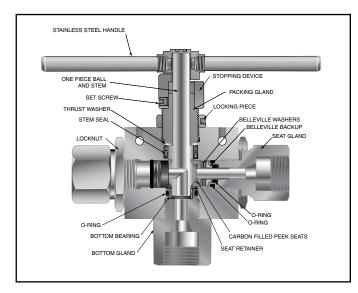
## Ball Valves - 1/2" 3-Way Series

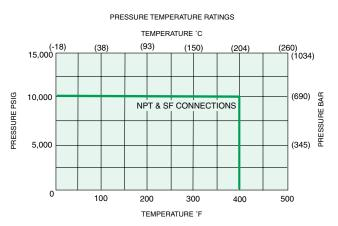
## Pressures to 10,000 psi (690 bar) .500" (12.7mm) Orifice

Connection	MAWP @ Room Temperature	Minimum Orifice inches(mm)
SF750CX20	10,000 psi (690 bar)	.500 (12.70)
SF1000CX20	10,000 psi (690 bar)	.500 (12.70)
3/4" NPT	10,000 psi (690 bar)	.500 (12.70)
1" NPT	10,000 psi (690 bar)	.500 (12.70)
	Valve C <sub>V</sub> =4.4	

MAWP: Maximum Allowable Working Pressure







\*pressure ratings are determined by the end connections chosen, see chart.

Note: Maximum side connection inlet pressure 10,000 psi (690 bar)

NOTE: Ball valves are not recommended for critical gas applications such as Hydrogen, Helium or other small molecular gases.

## **Ordering Procedure**

6

For complete information on available end connections and material options, see next page. 3-way ball valves are furnished complete with tube or pipe connections.

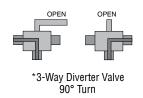
Typical catalog number: 3B 8 S 10 M12 **3B** 8 S 10 M12 XXX Valve Pressure Ball Material End Connection Options Series Orifice (X 1000 psi) **3B**: 3-way M12 - SF750CX20 HT - High Temperature Diameter S -316SS 3BD: 3-way diverter (Ball Valve Actuators, (For material options (See Chart on 3-3/16" contact factory) next page) see next page) (4.77 mm)

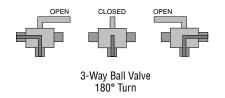
## **End Connection Options**

Catalog Number	End Connection Number	Connection	MAWP @ Room Temperature	Hex Inches(mm)
3B8S10M12 3BD8S10M12	M12	SF750CX20	10,000 psi (690 bar)	1.75 (44.5)
3B8S10M16 3BD8S10M16	M16	SF1000CX20	10,000 psi (690 bar)	1.75 (44.5)
3B8S10P12 3BD8S10P12	P12	3/4" NPT	10,000 psi (690 bar)	1.75 (44.5)
3B8S10P16 3BD8S10P16	P16	1" NPT	10,000 psi (690 bar)	1.75 (44.5)

MAWP: Maximum Allowable Working Pressure

See ball valve options for end connection details, material, and high temperature options.





<sup>\*</sup>The Diverter Valve design permits inlet flow through the bottom port. Outlet flow may be diverted to either valve side port.

## **Ball Valve Options**

#### **Pneumatic Actuator:**

AO - Air-to-open/Spring to close (diverter style only) AC-Air-to-open/Spring to close (diverter style only) AOC - Air-to-open-and-close (double action)

#### **Electric Actuator:**

E01 - 120 volt AC 50/60 Hz E02 - 220 volt AC 50/60 Hz

E03 - 24 VDC

#### **Actuator Operating Temperature:**

Pneumatic: -20°F to 175°F (-29°C to 79°C) Electric: -20°F to 160°F (-29°C to 71°C)

## **High Temperature Option:**

HT - for media temperature up to 500°F (260°C)

## **Valve Maintenance**

Repair Kits: add "R" to the front of valve catalog

numbers for proper repair kit.

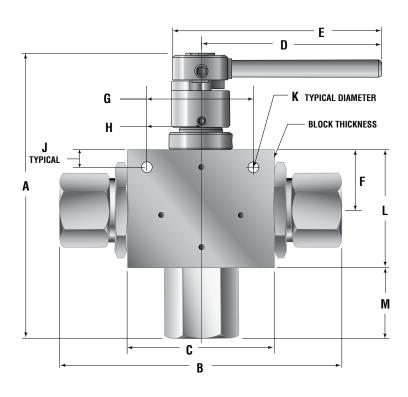
(Example: R3B8S)

Consult your Autoclave representative for pricing on repair kits. Refer to the Operation and Maintenance manual for proper maintenance procedures.

See ball valve actuator section for full description, additional information, and options.

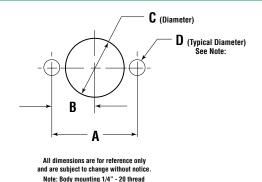
## **Ball Valve Dimensions - inches (mm)**

	VALVE MODELS		
,	3B3S/3BD3S	3B6S/3BD6S	3B8S/3BD8S
A	5.64	6.55	7.83
	(143.35)	(166.37)	(198.79)
В	4.72	5.74	7.77
	(119.94)	(145.79)	(197.36)
С	2.50	3.00	4.13
	(63.50)	(76.20)	(104.78)
D	3.37	4.99	5.12
	(85.55)	(126.82)	(130.04)
E	3.90	5.52	10.25
	(99.02)	(140.32)	(260.35)
F	1.13	1.38	1.66
	(28.58)	(34.93)	(42.16)
G	1.50	2.00	3.00
	(38.10)	(50.80)	(76.20)
Н	0.75	1.00	1.50
	(19.05)	(25.40)	(38.10)
J	0.43	0.41	0.50
	(10.92)	(10.31)	(12.70)
K	0.28	0.28	0.28
	(7.11)	(7.11)	(7.11)
L	2.25	2.88	3.34
	(57.15)	(73.03)	(84.94)
М	0.97	1.19	1.70
	(24.64)	(30.22)	(43.18)
Block	1.00	1.38	1.75
Thickness	(25.40)	(34.92)	(44.45)



## **Ball Valve Panel Mounting Dimensions - inches (mm)**

	VALVE MODELS		
	3B3S/3BD3S	3B6S/3BD6S	3B8S/3BD8S
A	1.500	2.000	3.000
	(38.10	(50.80)	(76.20)
В	0.750	1.000	1.500
	(19.05)	(25.40)	(38.10)
С	1.06	1.50	1.88
	(26.92)	(38.10)	(47.63)
D	0.28	0.28	0.28
	(7.11)	(7.11	(7.11)



#### ! WARNING !

FAILURE OR IMPROPER SELECTION OR IMPROPER USE OF THE PRODUCTS AND/OR SYSTEMS DESCRIBED HEREIN OR RELATED ITEMS CAN CAUSE DEATH, PERSONAL INJURY AND/OR PROPERTY DAMAGE.

This document and other information from Snap-tite, Inc., its subsidiaries and authorized distributors, provides product and/or system options for further investigation by users having technical expertise. It is important that you analyze all aspects of your application and review the information concerning the product or system in the current product catalog. Due to the variety of operation conditions and applications for these products or systems, the user, through its own analysis and testing, is solely responsible for making the final selection of the products and systems and assuring that all performance, safety and warning requirements of the application are met.

The products described herein, including without limitation, product features, specifications, designs, availability and pricing, are subject to change by Snap-tite, Inc. and its subsidiaries at any time without notice.



Industrial Estate
Whitemill-Wexford
Republic of Ireland
PH: 353 53 914 1566 FAX: 353 53 914 1582
e-mail: ste\_sales@snap-tite.com
www.snap-tite.com



Fluid Components Division of Snap-tite, Inc.

8325 Hessinger Drive Erie, Pennsylvania 16509-4679 USA PH: 814-860-5700 FAX: 814-860-5811 e-mail: ae\_sales@snap-tite.com www.autoclave.com

ISO-9001 Certified