

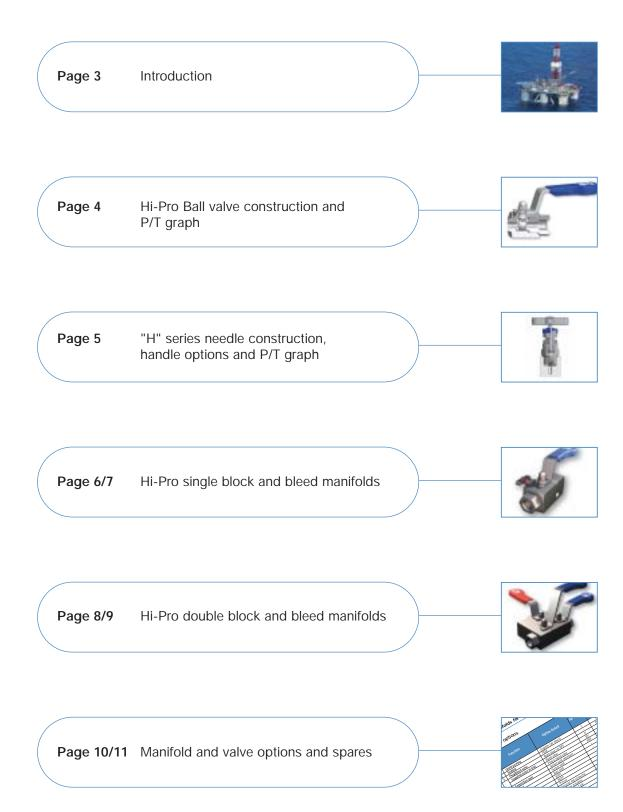
Hi-Pro Manifolds for High Performance Instrument Control

Catalog 4190-HBM October 2003



n Printers Ltα Barnstaple Devon 103© October 2003 Parker Hanniiin Issue 1.

Contents





Introduction

With many years of manifold development and manufacture Parker Hannifin are able to offer the most comprehensive range of block and bleed and double block and bleed manifolds to suit all types of instrumentation installations, specifications and applications.

Now consolidated into one catalog, selection can be made from a comprehensive range of bodies with a variety of connections and valve positions, optimising installation and access opportunities.

Designed to reduce installation costs and improve safety performance, the consolidation of valves into one unit

provides you with a combination of instrument isolation together with bleed/vent and test facilities.

In addition to manufacturing manifolds Parker also produce a comprehensive range of single and twin ferrule high integrity tube fittings. Manufactured in a variety of materials these products are used extensively in the oil, gas, petro-chem, power, processing and many other markets.

By integrating these products, instrument manifolds and tube fittings, Parker can offer unique connection combinations which are specifically designed to eliminate site assembled threaded connectors, ingress of debris and contamination from thread sealant materials which often result in instrument failure, replacement and downtime. Eliminating the use of taper threads, factory assembled and tested connections will ensure improved performance through assembly simpler and installation procedures. This system provides total flexibility of tubing position with positive leak proof connections.

Continuous product development may from time to time necessitate changes in the details contained in this catalogue. Parker



Hannifin reserve the right to make such changes at their discretion and without prior notification.

All dimensions shown in this catalogue are approximate and subject to change.

! WARNING

FAILURE, IMPROPER SELECTION OR IMPROPER USE OF THE PRODUCTS AND/OR SYSTEMS DESCRIBED HEREIN OR RELATED ITEMS CAN CAUSE DEATH, PERSONAL INJURY AND PROPERTY DAMAGE.

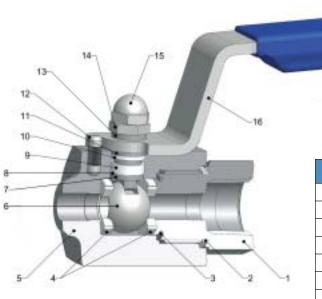
This document and other information from Parker Hannifin Corporation, its subsidiaries and authorized distributors provide product and/or system options for further investigation by users having technical expertise. It is important that you analyze all aspects of your application and review the information concerning the product or system in the current product catalog. Due to the variety of operating conditions and applications for these products or systems, the user, through its own analysis and testing, is solely responsible for making the final selection of the products and systems and assuring that all performance, safety and warning requirements of the application are met.

The products described herein, including without limitation, product features, specifications, designs, availability and pricing, are subject to change by Parker Hannifin Corporation and its subsidiaries at any time without notice.

Offer of Sale

The items described in this document are hereby offered for sale by Parker Hannifin Corporation, its subsidiaries or its authorized distributors. This offer and its acceptance are governed by the provisions stated in the "Offer of Sale" located in catalog 4110-U Needle Valves (U Series).





Part description

Item	Description	
1	End Connector	
2	E-seal™	
3	Sealing washer	
4	Seats	
5	Body	
6	Ball	
7	Anti blowout stem	
8	Thrust Seal	
9	Gland packing	
10	Upper gland packing	
11	Thrust bush	
12	Stop pin	
13	Thrust bush	
14	Lock nut	
15	Locking dome nut	
16	Handle	
17	Handle grip	



Handle locking

Specifications

- 316 Stainless steel construction
- Maximum cold working pressure rating 6,000 psig (414 barg) with P.T.F.E. seats.*
- Temperature rating PTFE seats
 -54°C to +204°C (-65°F to +400°F).*
- Maximum cold working pressure rating 10,000 psig (689 barg) with PEEK seats.*
- Temperature rating PEEK seats

 54°C to +232°C (-65°F to +450°F).*
 - *always refer to P/T graph

Secured end connector (double pin)

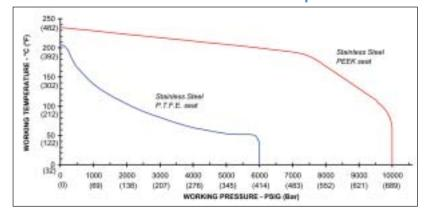
Features

- Two piece body design minimal leakage paths.
- 4:1 Pressure boundary designed safety factor.
- Designed to comply with requirements of ANSI/ASME B16.34 where applicable.
- Bi-directional.
- PEEK and PTFE standard ball seat materials.
- PTFE and Graphoil gland packings.
- Bubble tight shutoff.
- Floating ball principal with dynamic response seats featuring inherent self relief.
- Anti blowout stem.
- Integral compression ends available eliminating taper threads and thread sealants.
- · Low torque operation.
- Quarter turn positive stop handle with ergonomically designed protective sleeve.
- Full hydrostatic and low pressure air tested.
- Connector thread environmentally sealed.
- Anti static.
- Optional firesafe designed to meet API 607, BS6755 Pt2.



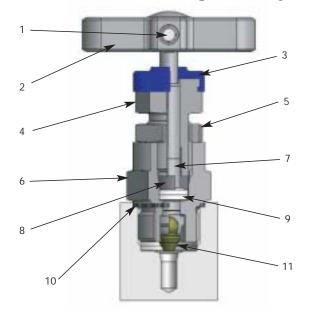
Spanner actuation

Performance Data Pressure vs temperature





Standard manifold globe style bonnet design

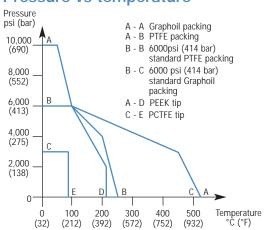


For safe reliable and repeatable performance

Part description

Item	Description	
1	Positive handle retention	
2	"T" bar	
3	Dust Cap	
4	Gland packing adjuster	
5	Gland adjuster lock nut	
6	Valve Bonnet	
7	Anti blowout spindle	
8	Thrust Bush	
9	Gland packing (adjustable)	
10	Bonnet/body washer	
11	Spindle tip	

Pressure vs temperature







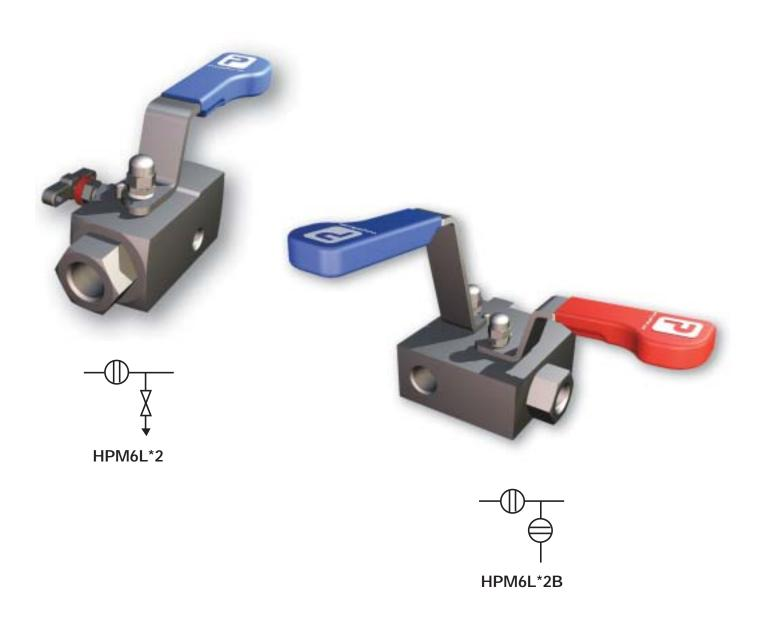


Block and bleed remote mount static pressure manifolds

Purpose

This series of manifolds combines isolate in the form of a ball valve and bleed/vent in a choice of ball or needle into one block for interface with pressure measurement transmitters, gauges and switches for applications up to 10,000psig (689 barg)

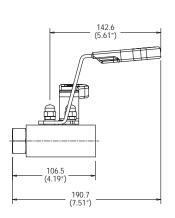
A variety of end connections can be provided including NPT as standard with optional BSPTr and BSPP. Parker can also combine single or twin ferrule integral fitting technology into the product offering the end user the benefit of leak path reduction and contaminant free connections by eliminating taper threads.

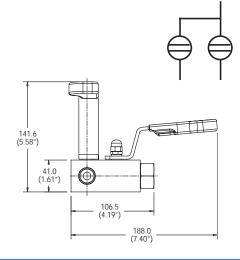




Block and bleed remote mount static pressure manifolds

Series HPM6L*2B



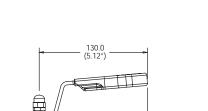


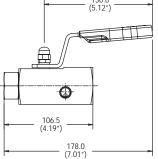
Standard Product Specifications

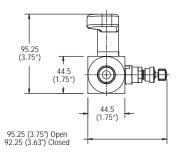
Part No. HPM6LS2B: 316 Stainless steel construction with single isolate and bleed/vent 10mm bore ball valves, PTFE packing, PTFE seats. Process and instrument connection 1/2" NPT female, bleed/vent 1/4" NPT female. Maximum cold working pressure 6,000 psig (414 barg).

Part No. HPM6LS2BHP: 316 Stainless steel construction with single isolate and bleed/vent 10mm bore ball valves, PTFE packing, PEEK seats. Process and instrument connection 1/2" NPT female, bleed/vent 1/4" NPT female. Maximum cold working pressure 10,000 psig (689 barg).

Series HPM6L*2







Standard Product Specifications

Part No. HPM6LS2: 316 Stainless steel construction with single isolate 10mm bore ball valve, PTFE packing, PTFE seats. Bleed/vent valve globe pattern needle, none rotating self-centering tip, T bar handle, PTFE packing and metal/metal seat. Process and instrument connection 1/2" NPT female, bleed/vent 1/4" NPT female. Maximum cold working pressure 6,000 psig (414 barg).

Part No. HPM6LS2HP: 316 Stainless steel construction with single isolate 10mm bore ball valve, PTFE packing, PEEK seats. Bleed/vent valve globe pattern needle, none rotating self-centering tip, T bar handle, PTFE packing and metal/metal seat. Process and instrument connection 1/2" NPT female inlet, bleed/vent 1/4" NPT female. Maximum cold working pressure 10,000 psig (689 barg)

Standard range part numbers

		Standard connections		
Part No.	Inlet (NPT)	Outlet (NPT)	Bleed/test (NPT)	
HPM6L*2B	1/2" female	1/2" female	1/4" female	
HPM6L*2BHP	1/2" female	1/2" female	1/4" female	
HPM6L*2	1/2" male	1/2" female	1/4" female	
HPM6L*2HP	1/2" female	1/2" female	1/4" female	

^{*}Insert material designator, see page 10

Function

Blue – isolate, Red – drain/bleed

Features

- Standard high performance bonnet design.
- Colour coded valve function identification.
- · Alternative materials of construction available.
- Optional port sizes and thread forms available: BSPTr, BSPP.
- Socket and butt weld connections available.
- PTFree connections available (see page 10).
- Blank and bleed plugs available.
- NACE certified on request.
- Optional cleaned and lubricated suitable for Oxygen service.
- Heat code traceable body and bonnet.
- Optional Fire safe design to meet API 607, BS6755 Pt2.



Double block and bleed remote mount static pressure manifolds

Purpose

This series of manifolds combines double isolate (Primary and Secondary) and bleed/vent in a combination of ball and needle into one block, for interface with pressure measurement transmitters, gauges and switches for applications up to 10,000psig (689 barg).

A variety of end connections can be provided including NPT as standard with optional BSPTr and BSPP. Parker can also combine single or twin ferrule integral fitting technology into the product offering the end user the benefit of leak path reduction and contaminant free connections by eliminating taper threads.



HPM6L*3DBBB

Standard range part numbers

		Standard connections		
Part No.	Inlet (NPT)	Outlet (NPT)	Bleed/test (NPT)	
HPM6L*3DBBN	1/2" female	1/2" female	1/4" female	
HPM6L*3DBBNHP	1/2" female	1/2" female	1/4" female	
HPM6L*3DBB	1/2" male	1/2" female	1/4" female	
HPM6L*3DBBHP	1/2" female	1/2" female	1/4" female	
HPM6L*3DBBB	1/2" female	1/2" female	1/4" female	
HPM6L*3DBBBHP	1/2" female	1/2" female	1/4" female	

^{*}Insert material designator, see page 10

Function

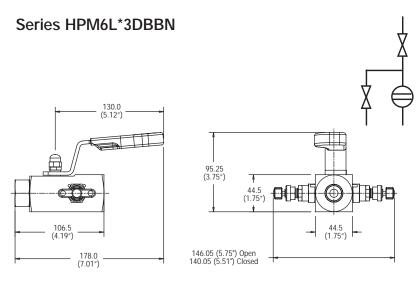
Blue – isolate, Red – drain/bleed

Features

- Standard high performance design.
- Colour coded valve function identification.
- Alternative materials of construction available.
- Optional port sizes and thread forms available: BSPTr, BSPP.
- Socket and butt weld connections available.
- PTFree connections available (see page 10).
- Blank and bleed plugs available.
- NACE certified on request.
- Optional cleaned and lubricated suitable for Oxygen service.
- Heat code traceable body and bonnet.
- Optional fire safe design to meet API 607, BS6755 Pt2.



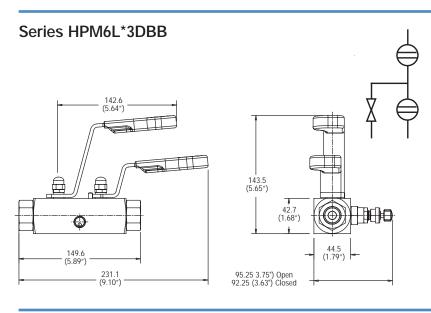
Double block and bleed remote mount static pressure manifolds



Standard Product Specifications

Part No. HPM6LS3DBBN: 316 Stainless steel construction with primary isolate 10mm bore ball valves, PTFE packing, PTFE seats. Secondary isolate and bleed/vent valve globe pattern needle, none rotating self centering tip, T bar handle, PTFE packing and metal/metal seat. Process and instrument connection 1/2" NPT female, bleed/vent 1/4" NPT female. Maximum cold working pressure 6,000 psig (414 barg).

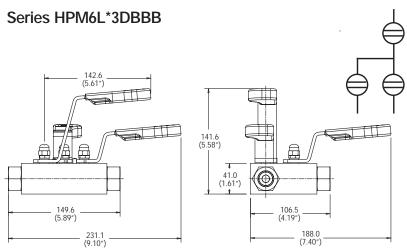
Part No. HPM6LS3DBBNHP: 316 Stainless steel construction with primary isolate 10mm bore ball valves, PTFE packing, PEEK seats. Secondary isolate and bleed/vent valve globe pattern needle, none rotating self centering tip, T bar handle, PTFE packing and metal/metal seat. Process and instrument connection 1/2" NPT female, bleed/vent 1/4" NPT female. Maximum cold working pressure 10,000 psig (689 barg).



Standard Product Specifications

Part No. HPM6LS3DBB: 316 Stainless steel construction with double isolate 10mm bore ball valves, PTFE packing, PTFE seats. Single bleed/vent valve globe pattern needle, none rotating self-centering tip, T bar handle,PTFE packing and metal/metal seat. Process and instrument connection 1/2" NPT female, bleed/vent 1/4" NPT female. Maximum cold working pressure 6,000 psig (414 barg).

Part No. HPM6LS3DBBHP: 316 Stainless steel construction with double isolate 10mm bore ball valves, PTFE packing, PEEK seats. Single bleed/vent valve globe pattern needle, none rotating self-centering tip, T bar handle,PTFE packing and metal/metal seat. Process and instrument connection 1/2" NPT female, bleed/vent 1/4" NPT female. Maximum cold working pressure 10,000 psig (689 barg).



Standard Product Specifications

Part No. HPM6LS3DBBB: 316 Stainless steel construction with double isolate and vent/bleed 10mm bore ball valves, PTFE packing, PTFE seats. Process and instrument connection 1/2" NPT female, bleed/vent 1/4" NPT female. Maximum cold working pressure 6,000 psig (414 barg).

Part No. HPM6LS3DBBBHP: 316 Stainless steel construction with double isolate and vent/bleed 10mm bore ball valves, PTFE packing, PEEK seats. Process and instrument connection 1/2" NPT female, bleed/vent 1/4" NPT female. Maximum cold working pressure 10,000 psig (689 barg).



Hi-Pro Manifolds for High Performance Instrument Control

Available options

Suffix adding sequence	Function	Option Detail	All Valves	Ball	Needle	Body
1	Gland packing	Graphite (all valves)	3	-	_	_
2	Seating	PEEK	_	PKB	PKN	_
3	Plug/Bleed valve	Blank plug 1/2 NPT	Р	_	_	_
	(supplied loose in box)	Bleed valve	BV	_	_	_
		Plug & bleed valve	PBV	_	_	_
4	Connection style	Socket weld extension	_	_	_	SW*NBM
	Note 1	Socket weld	_	_	_	SW*NB
		Butt weld	_	_	_	BW*NB
		BSPT	_	_	_	*K
		BSPP	_	_	_	*R
	Note 2	A-LOK [®] /CPI™	_	_	_	See note 2
		Secured end connector	_	_	_	LC
5	Operating mechanism	Spanner actuation	_	SA*		_
	Note 3	Anti tamper T bar	_	_	AT*	_
		Anti tamper + key	_	_	ATK*	_
		Hand wheel	_	_	HW*	_
		Lockable hand wheel	_	-	LHW*	_
		Lockable handle	_	HL*	THL*	_
6	Mounting	Mounting holes	_	_	_	MH
	Note 4	Assembled to bracket	_	_	_	BRK
7	Condition	NACE	NACE	_	_	_
	Note 5	Cleaned and lubricated for oxygen use	OXY	-	_	_
		Fire safe	FS	_	_	_
		Fire safe certified	FC	_	_	_
		Heat Code Certs.	HCT	-	_	_

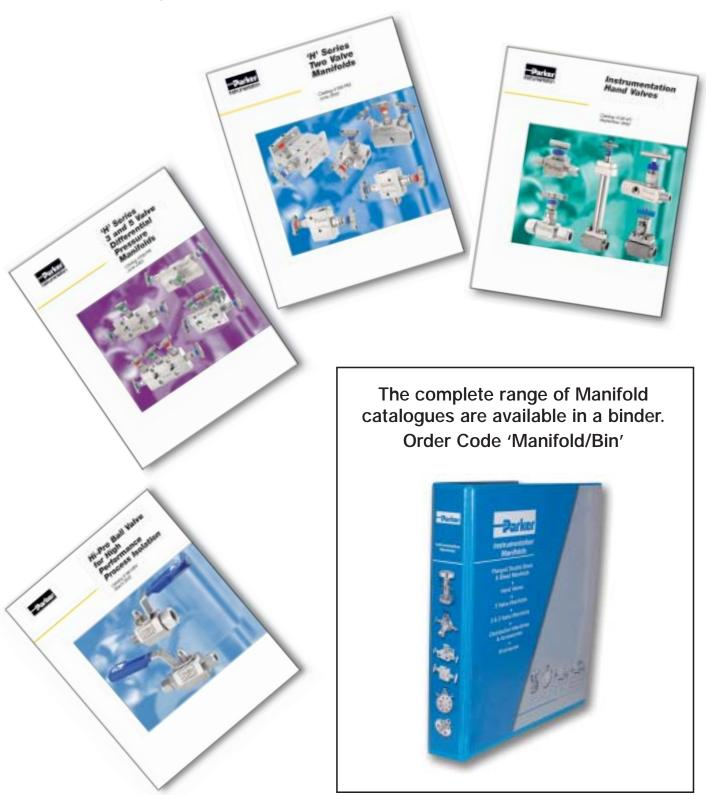
- Note 1: For tube or pipe sizing use denominations of 1/16" i.e. 8 = 1/2". Give actual size for metric i.e. M12. For tube socket weld change NB to TB.
- Note 2: For A-LOK®/CPI™ use 1/16" denominations i.e. 1/2"=8A. For metric use actual size i.e. 12mm = M12A. For CPI™ change A to Z. To specify inlet e.g. 1/2" A-LOK® suffix part number E8A and for outlet X8A.
- Note 3: *Indicate which valve requires locking feature i.e. 1 = Primary, 2 = Secondary, 3 = Vent/drain, 4 = All valves.
- Note 4: Bracket will include U bolt and manifold/bracket bolts.
- Note 5: Certification requirements should be clearly requested at enquiry and order stage we are unable to provide retrospectively.

Material	*Insert		
316 Stainless steel std	S		
Monel	M		
Duplex	D1		
Hasteloy	HC		
Carbon steel	С		
6Mo	6MO		
Inconel 625	625		





The widest range of precision Instrumentation products







Parker Hannifin plc

Instrumentation Products Division Riverside Road Pottington Business Park Barnstaple, Devon EX31 1NP England

Tel: +44 (0)1271 313131 Fax: +44 (0)1271 373636



Parker Hannifin Corp.

Instrumentation Valve Division 2651 Alabama Hwy 21 N Jacksonville, AL36265 U.S.A

Tel: (256) 435 2130 Fax: (256) 435 7718

Parker Instrumentation Sales & Service Locations

Visit www.parker.com

Europe - Call free of charge 00800 27 27 5374 U.S. - Call toll free 1-800-272-7537 (1-800-C-Parker)

Sales Offices

Africa (27) (11) 392 7280 Argentina (58) (11) 4752 4169 Australia (61) (2) 9634 7777 Azerbaijan (99) (412) 983 966 Brazil (55) (12) 3545100 Canada (905) 945-2274 China (86) (21) 6445 9339 (2) 025194018 Egypt Finland (358) 9476 731 France (33) 141 115390 Germany (49) 6134 204 243 Hong Kong (852) 2428 8008 India (91) (22) 5771671 Italy (39) (2) 451921 Japan (81) (3) 6408 3900 Korea (82) (2) 598 0414

Latin American/

Caribbean Countries (305) 470-8800

Norway (47) (51) 826300

Singapore (65) 2615233

Sweden (46) 157434900

Taiwan (886) (2) 8787 3780

United Arab

Emirates (971) (2) 6788587 United Kingdom (44) 1271 313131 Venezuela (58) (2) 2385422

